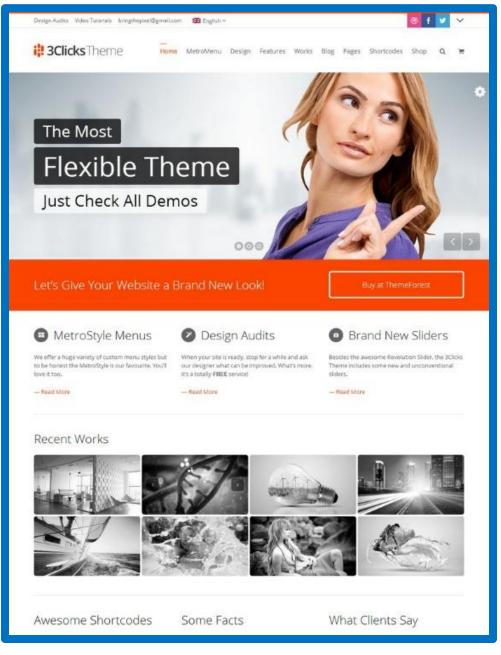
# How to build a free website

Without knowing programming or anything else

#### (WordPress)



## Omid Hosseini

August 2016

002

## Copyright notice

Omid Hosseini asserts his moral right as the author of this publication. All rights reserved. No part of this publication may be recorded and reproduced, by any mechanical, photographic or electronic process, nor may it be stored in a retrieval system, transmitted or otherwise be copied for public or private use without prior written permission of the author — other than for "fair use" as brief quotations embodied in articles and reviews.

Dear reader,

I am Omid Hosseini, and the book you are reading is the first book I have ever written in English. Thank you for choosing it.

In this book you can learn how to build a free website. Don't worry, it's very easy! You don't need to know programming or anything else. You only must do as this book says. Do it step by step and you will have a free website. Enjoy it.

I try my best but if you find any mistakes or problems please <u>tell me</u>. I'll fix them in next revision. You can download my books for free from my blog. So, please download latest revision.

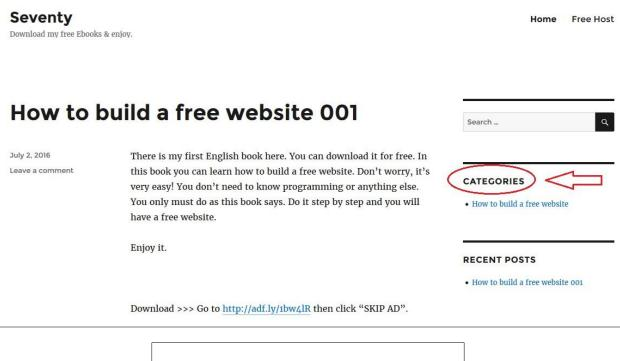
My blog: blog.y70.ir

My forum: forum.y70.ir

## 1) Download the latest revision

In every revision, I fix previous mistakes. So let's download the latest revision. If this book is the latest revision go to next chapter.

Go to blog.y70.ir . Find "CATEGORIES". Then click "How to build a free website".



Search .			۹
		đ.	
CATEG			
	build a free we	haits	

Find latest revision and click on the download link.



Wait. Then click "SKIP AD".





Click "Download".

	Sign in Download V
	仑
How-to-build-a-free-website-001-May-2016.zip July 07, 2016 12:03 AM · 2.5 MB	

Click "No thanks, continue to download".

	nd save direct x by creating a	-
accoun	it. Or, sign in.	
First name	Last name	10
Email		1
Password		(i)
I agree to Drop	box terms	
Creat	te an account	
	- or	

Save the zip file.

Opening How-to	o-build-a-free-website-001-May-2016.zip
You have chosen to	open:
🚹 How-to-build	-a-free-website-001-May-2016.zip
which is: Com	pressed (zipped) Folder (2.5 MB)
from: https://	dl.dropboxusercontent.com
What should Firefo	x do with this file?
O Open with	Windows Explorer (default)
O DownThem	AII!
Save File	
🗌 Do this <u>a</u> uto	matically for files like this from now on.
	OK Cancel

Extract it. Then open it.

How-to-build-a-free-website-001-May-201			2016-07-20 9:40 PM
The source of the second of th		Open Open in new window Extract All	
	B	Scan with Bitdefender	
		Pin to Start 7-Zip	
	2	Edit with Notepad++ Open with	
		Share with	•
		Send to	•
		Cut	

		×
💿 🚺 Extract Compressed (Zipped) Folders		
Select a Destination and Extract Files		
Files will be extracted to this folder: C:\Users\omid\Downloads\How-to-build-a-free-website	001 14 - 2016	<b>D</b>
C:\Users\omio\Downloads\How-to-build-a-free-website	e-001-May-2010	Browse
Show extracted files when complete		
	-	
	7	7
	E.a.	tract Cancel
	EXI	Cancer
Name	Date modified	Туре
🕼 How-to-build-a-free-website-001-(May-2016).pdf	2016-07-20 9:43 PM	Foxit Reader PDF
^		
4 2		

## 2) Host and Domain

For build a free website we need a free host, free domain, and free publishing platform.

Go to <u>www.y70.ir</u> .In this page click Signup for Free Hosting.



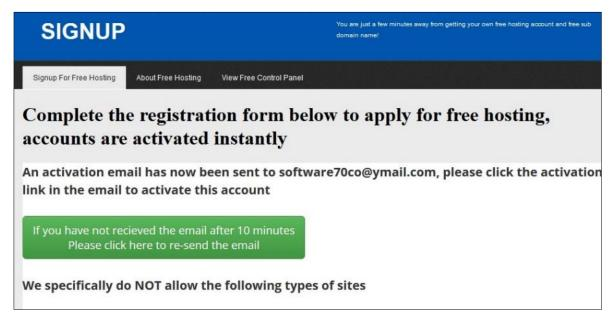
On the next page you must fill the form.

**Note**: your username is used in your free domain. For example if you choose "myfriend" for username then your domain will be something like "myfriend.y70.ir".

I choose "mysite".

SIGNUF		
Signup For Free Hosting	About Free Hosting	View Free Control Panel
Complete th accounts ar	-	on form belo instantly
Username	mysite	1
Password	•••••	@
Email Address	software70co@ymail.com	
Site Category	Personal V	
Site Language	English V	
Security Code	E 2 2 6 5	
Enter Security Code	e2265	
	Register	

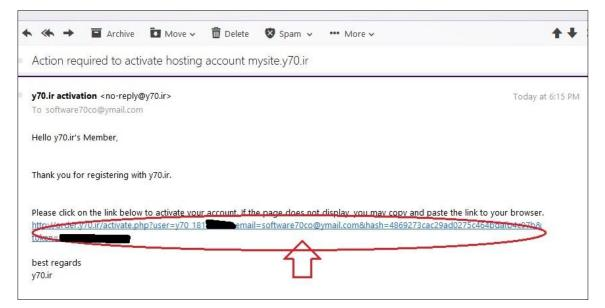
Fill the form then click register. If your username be available then you can see this page, if not, you must click back and try something else.



For activate your account, go to your email address.

	• y70.ir activati	on	Action rec	quired to activat	e hos	ting account mysite.y70.ir Hello y70.ir's Member
Today						
□ <b>~</b>	Archive	🖸 Move ~	🛱 Delete	🕲 Spam 🤟	***	More ~

Open activation email and click the activation link.



	-		
y70.	Ir	Your Account Details	
		Your account is now active.	
Your order s	ummary	Main Hosting Details	
Description	Amount	Control panel username	y70_1819
Free Hosting	\$0.00	Control panel password	****
tem price: \$0.00		Control panel URL	cpanel.y70.ir
item total	\$0.00	MySQL username	y70_1819
	Total \$0.00	MySQL password	*****
	10141 \$0.00	MySQL hostname	sql110.y70.ir
		FTP username	y70_1819
		FTP password	******
		FTP host name	ftp.y70.ir
		Your Website URL's	
		Home page	http://mysite.y70.ir

You have to save next page or take a note of the details because you need the details for your site.

This is my "Control panel username".




#### Go to <u>www.y70.ir</u> . Click Login.



For Username use your "Control panel username". Then type your password and click "Log in".

📕 vistap	anel
Username	
y70_1819	***
Password	
•••••	***
cPanel X3 ¥ Log in	
Language Auto: English	× .

#### Click "No, I'm fine. Thanks!"



Now, you have a free host with a free domain.

## 3) WordPress

Go to http://adf.ly/3121472/wp . Click "SKIP AD".



Download and save the zip file.

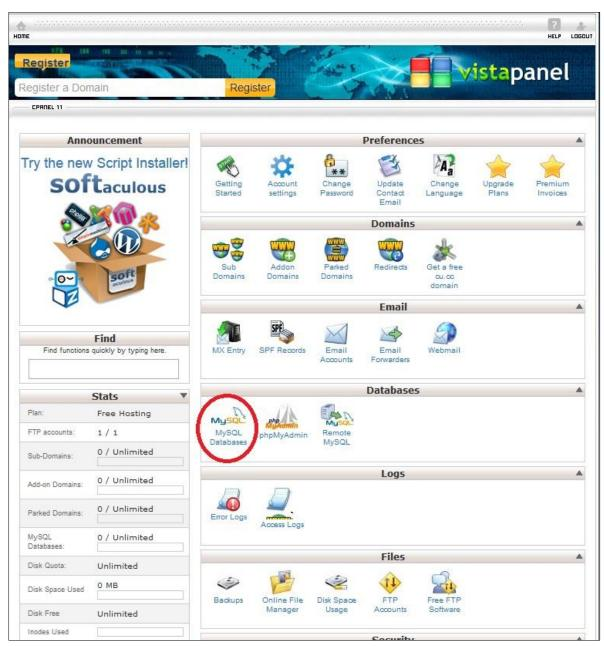
	Opening wordpress-4.5.2.zip	>
You have chosen to	open:	
wordpress-4.	5.2.zip	
which is: Com	pressed (zipped) Folder (8.0 MB)	
from: https://	wordpress.org	
What should Firefo	x do with this file?	
O Open with	Windows Explorer (default)	~
O DownThem	All!	
Save File		
Do this <u>a</u> uto	matically for files like this from now on.	
	ОК	Cancel

#### Go to <u>www.y70.ir</u> . Click Login.



For Username use your "Control panel username". Then type your password and click "Log in".

- vista	panel
Username	
y70_1818	• <b>!!</b>
Password	
••••••	
cPanel X3 V Log in	
Language Auto: Engli	sh 🗸



In your control panel go to "MySQL Databases".

Type something and click "Create Database". (I type my name)

reate ne	w database	
New Databa	se: <sub>y70_181</sub> omid	
Create Da	atabase	

### Thank You for previewing this eBook

You can read the full version of this eBook in different formats:

- HTML (Free /Available to everyone)
- PDF / TXT (Available to V.I.P. members. Free Standard members can access up to 5 PDF/TXT eBooks per month each month)
- > Epub & Mobipocket (Exclusive to V.I.P. members)

To download this full book, simply select the format you desire below

