SAM WRITES



An e-book for fiverians Aiming to make more Money selling on fiverr

Table of Contents

How You Can Make \$100 on Fiverr	
How to boost your sales over 100% - Free Ways!	
3 Free but Potent Ways to Getting Massive Ordersit worked for me	
Your Gig is DEAD and Needs a Revival	
Announce Your Revival	
2 Easy Ways to Quickly Promote Your New Gig and Get Huge Result	
1. Get a Mastercard/Paypal Account	
2. Deliver the Job, Rate and Review	
3+ Leveraging the Power of Relationships	
✓ Responsiveness	35
✓ Effective Communication	
✓ Badass Delivery	
✓ Gift of the Gab	
How to create a fiverr gig step by step	
Do your research	
Creating a Gig	40
GIG SECRET TIPS	
GIG TOOLS	45
16 Yet Another Explosive Way to Skyrocket Your Fiverr Gigs	46
8 Amazing Tips for Marketing Your Fiverr Gigs and Get More Sales	
Another Explosive Guide to Being a Successful Fiverr Seller	53
Always ask your buyers to review your	53

Un
Copyright $\ensuremath{\mathbb{C}}$ 2014 Sam Adeyinka. No Rights Reserved.
 First Edition, Volume 1

Read more fiverr tips & tricks at fiverrlab

For more details about me, check out my writer website.

Connect with me:

Twitter: <u>@samuelkermis</u> LinkedIn: <u>Sam Adeyinka</u> Facebook: <u>prof.samuel</u> E-Mail: <u>mailto:molayinks4life@yahoo.com</u>

Copyright Notice:

Any part of this e-book can be shared, distributed or printed in any way you like.

You have my permission to do so. If you know anyone who needs help with blogging, WordPress, and fiverr,feel free to share this e-book with them. They will bless and appreciate you for sharing it. If you have any suggestions or comments or find anything in this e-book that you think should bechanged, please write to me at <u>contact</u>.

INTRODUCTION

Firstly, I want to thank you for downloading this free e-book. I greatly appreciate it.

This e-book is a collection of the lessons in my free tutorial of **"How to Boost Your Fiverr Sales"** on **Fiverr Marketing Forum** (which ran between June and October 2014).

So you want to establish an online business that will boost your income or even replace your offline income streams? In this e-book, you'll learn exactly how to do that, even with Fiverr.

Trust me, if you diligently implement all the tips you're about to learn, you'll end up setting up a powerful **fiverr account** that will make you hundreds of dollars per month

Now, let's get started...

What exactly is my goal with this e-book?

Before we go any further, it's important that I remind you of what I want to help you achieve – *I want to help you set up a fiverr account that has the potential to generate \$100 or more per week.*

You may think that's too small. But keep in mind that we have to start from somewhere, and that the stated amount (\$100/week) is not our upper limit. It may just be the stepping-stone on your journey to earning much more. If you can gather the necessary skills and confidence to achieve this "little" goal, then you can easily

multiply the success either by expanding your blog or by creating more blogs.

So, for now, let's stay put with our "little" goal of \$100 per week. Agreed? Great!

I advise you to implement EVERY tip I share with you. That's the only way you can prove to me that I'm not like an excited motivational speaker mounting the podium in an empty hall.

I want to assume that you have no previous experience in online business. So, there may be times I'll have to take my time to explain some concepts (that you may already have known) in full detail.

Also, I want to make this clear: I believe strongly in going about anything the legitimate way. There are tons of shortcuts and illegitimate ways to make money online, but you can never have peace of mind by trailing those paths. Besides, your success would be short-lived. So, I'll never teach you how to set up, promote, or monetize your online business in ways that are unethical.

Over the next X lessons, I'll be teaching you how to set up your own online business in a brick-by-brick fashion. So, never skip any of my tips and recommendations. (I'm sure you don't like to build an incomplete house.)

Now, let me speak directly to your mind...

I know you're really itching to set up your fiverr account, market it, and start making money.

But calm down, my friend. A long journey starts with a single step. So, let's be gradual in our approach.

Now, I won't hide any truths. Online business is not as rosy as some people may have made you to believe. But I can offer tips that will help ease your journey towards setting up a successful online business.

There WILL be times when this business is very hard, when nothing seems to be going your way, and when you feel like quitting. These are natural states that we all experience. The golden secret is to remain determined and not give in to them. You must learn how to handle these situations and feelings.

Three (3) years into starting my own online business, I didn't make a dime but I held to the belief that one day my time will come and in 2014, things started changing for me and like other internet marketing experts I too started making money.

There's this one thing I can guarantee with absolute clarity: If you don't take the steps I'll share in this course, you won't achieve the expected results.

So, prepare your mind for success by having a strong resolve to implement everything you learn. If you do, in the near future, you'll look back with pride at what you've accomplished.

On a final note, build a habit of success...

Most of the things we do in life are simply habits that have been formed through repetition. We can use this to our advantage, but most of the time we do not. Many of our habits are negative and destructive. We have habits of negative thoughts, wasting time, overeating, overspending, etc.

Your success with this e-book will depend on whether or not you take the actions that I prescribe. Why not take advantage of the incredible power of habits and use it for your own good?

Keep in mind that I've presented all the lessons from my own perspective. It won't hurt if, after reading a lesson, you research the web for more information about the content of the lesson. (And if you come across some information that leaves you confused, send me an email to <u>mailto:molayinks4life@yahoo.com</u>.)

To succeed in online business, more of your spare time should go into learning and implementing – consistently. Not "Facebooking" or "Twittering" for hours. Not reading celebrity gist that adds no good to your life (an advice from an entertainment blogger⁽³⁾).

So, read this e-book, implement whatever you learn, ask questions when necessary (contact me on any of the details above), be determined to succeed, and you'd be very fine in the end.

SAM ADEYINKA

CHIEF EDITOR OF PINVIBE.COM

How You Can Make \$100 on Fiverr



DO YOU USE FIVERR?

WOULD YOU LIKE TO KNOW THE VERY EASY AND SUREFIRE WAY I USED TO MAKE REAL MONEY ON FIVERR OFFERING A SERVICE FOR \$5? I bet the answer to that question is "YES!"

Well, I have good news for you. I have decided to share with you my secrets to making huge money on fiverr daily in this free report I entitled "Fiverr Sales Machine" and I am sure reading and implementing the tips shared in it will not only skyrocket your traffic but also help you make long lasting sales on Fiverr.

In this REPORT I am going to take you by the hand into how to boost your Fiverr gig by over 100% and start to make more money and in turn make your life much easier.

However, THE PROBLEM WITH FIVERR is that it can be a nightmare if you don't know the right gigproviders to use or how to drive traffic to your gigs.

Unless you know the right gig to provide or how to get quality traffic to your gigs, you might just be wasting your time and money running around in the fiverr circles.

So what is the solution to these problems, you might ask? Well, I have spared no efforts at all in this report as I have herein shared a lot of proven tips I'm sure will help boost your fiverr traffic and of course your sales.

WHO IS THIS COURSE FOR?

 A FIVERR BEGINNER
A FIVERR SELLER WHO IS NOT ALREADY SATISFIED WITH HIS SUCCESS ON FIVERR
A HOME MUM LOOKING FOR A SCAM FREE WAY OF MAKING MONEY ONLINE FROM HOME
EMPLOYED AND NON-EMPLOYED
ANYONE WHO WANT TO LEARN THE EASIEST WAY TO MAKE MONEY ON FIVERR

Are you amongst any of this category? If you are, well, worry no more as you will in this REPORT learn the ropes of how to start and succeed as a fiverr seller.

So let's jump straight into this. Are you ready to LEARN the fiverr ropes, APPLY the lessons taught here, and BECOME successful fivering? Then read on...

What is Fiverr?

Fiverr is a website for buying or selling a gig that provides a talent/service for \$5. There is no upfront cost for sellers. Buyers must pay \$5 before their order for a gig is sent to the seller.

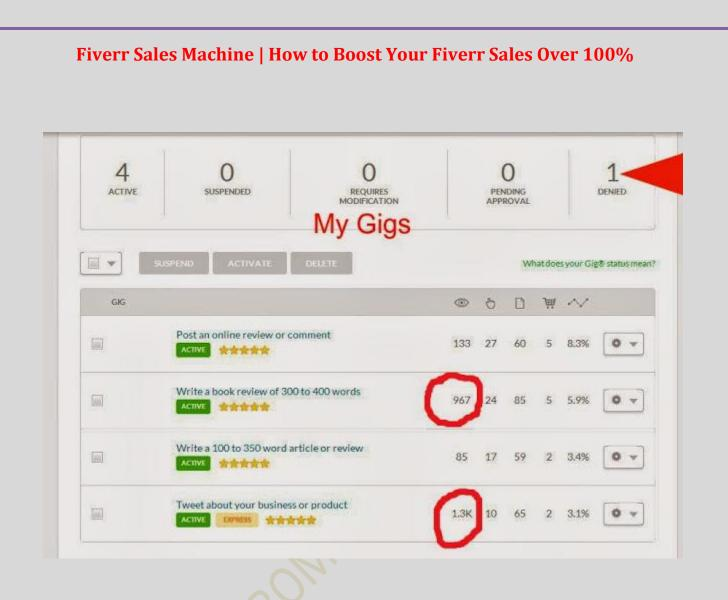
In my first 2 months on fiverr I earned \$100 and counting in revenue. Here's how...

 Create popular gigs to sell with deadlines you can meet.

My current 4 gigs are in the Writing/Translation category. I write articles, reviews, post online comments, and tweet about products and businesses.

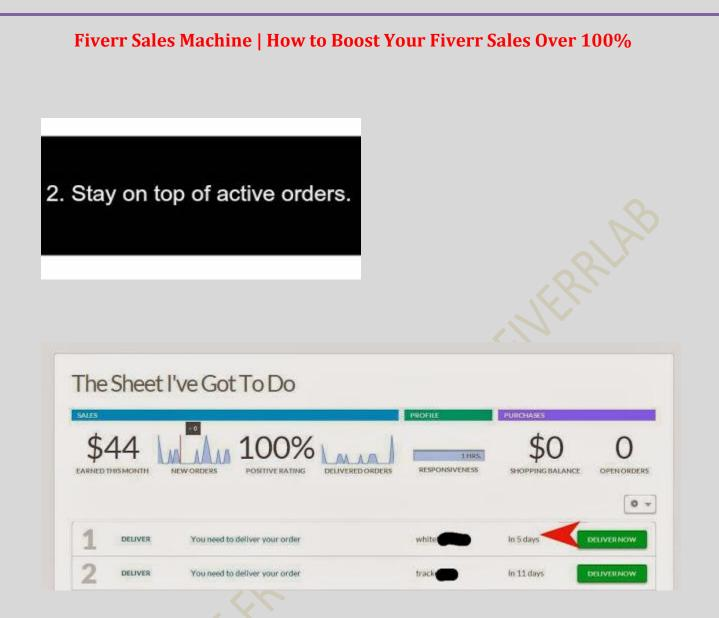
There are many tools available to help you write the best gig. You will be prompted to add a picture or a video for each one.

I include detailed information about what I will and will not provide as well as my writing and blogging credentials. I also add keywords/tags.



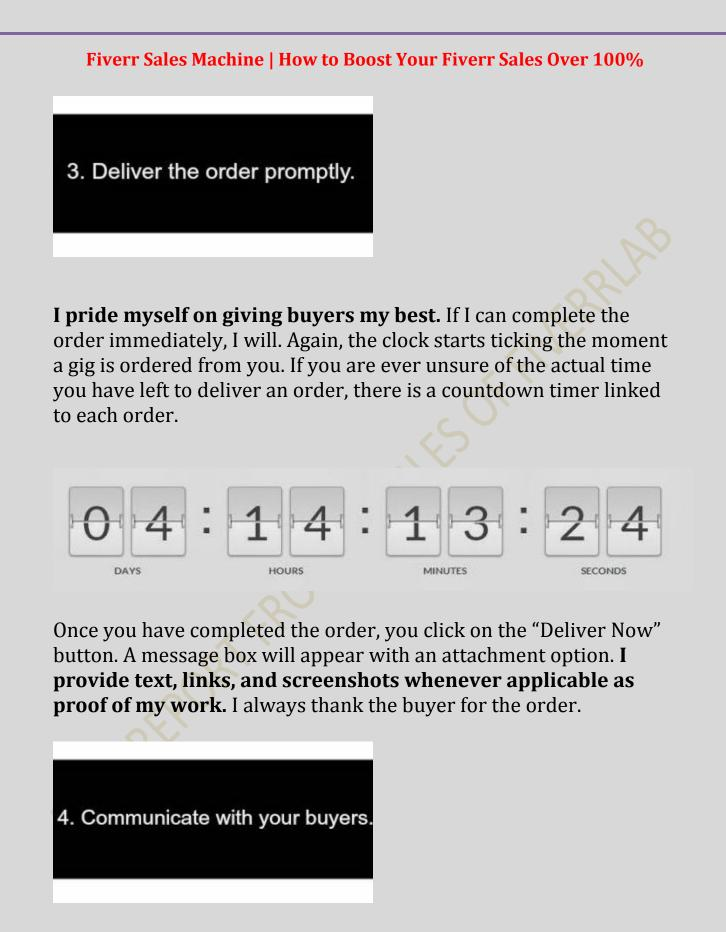
Be sure to read the guidelines so as not to have a gig denied like one of mine. It was too heavy on the promotion of another site, i.e. Twitter, Amazon, etc. The stats above show my data for the last 30 days. The first column reflects the number of impressions my gigs have received in the last 30 days.

You determine a deadline for when you can deliver the work. I can deliver most work in 2 days or less. **For book reviews, I have a longer deadline.**



You will receive an e-mail when you receive an order. **The deadline clock starts ticking the moment your gig is ordered.** The sheet above shows my active orders with their respective deadlines.

This sheet will also show any messages that you need to respond to from potential or current sellers. Many buyers will send you a message before ordering one of your gigs to confirm what it entails. Above you can see my average response time toa message is 1 hour.

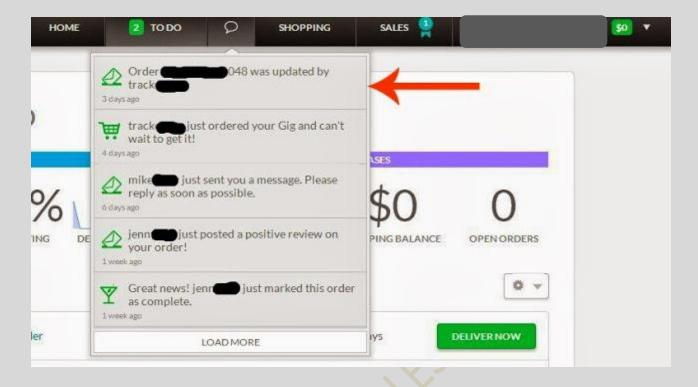


Your Fiverr inbox (below) alerts you to feedback that a buyer has left for you. I in turn leave feedback for the buyer. Ratings rule.

I also ask questions of buyers if I don't have enough information to complete an order.

Sometimes buyers will order a gig, the clock will start counting down, and for reasons beyond your control–you can't complete the order.

Fiverr has a resolution center in which you can seek to cancel an order if problems arise. It stops the countdown clock until a resolution occurs that allows you to complete the order.



5. Share your active gigs on Twitter and Facebook often.

Fiverr has an option to tweet your gigs and share them on Facebook, Pinterest, and LinkedIn. I received a series of 4 orders from a seller because my profile came up when he googled Catholics.

 Add on Gig Extras for another \$60+ per gig.

After you reach Level 1, you are allowed to add Gig Extras to your gigs. My Gig Extras include quicker delivery time and posting reviews to sites like Amazon, GoodReads, or buyer's choice. **You can charge an additional \$5, \$10, or \$20 per gig extra for up to 3 add-ons at Level 1.** As you level up, the gig extras and revenue increases.



By doing all of these things:

- **Tearned a 100% positive rating.**
- I achieved a Level 1 status after my first few orders.
- I am very close to achieving Level 2 status.
- My Fiverr profile and gigs are elevated in searches.
- I had 6 repeat buyers, completed 2 extra gigs, and had 3 international sales.

Thank You for previewing this eBook

You can read the full version of this eBook in different formats:

- HTML (Free /Available to everyone)
- PDF / TXT (Available to V.I.P. members. Free Standard members can access up to 5 PDF/TXT eBooks per month each month)
- > Epub & Mobipocket (Exclusive to V.I.P. members)

To download this full book, simply select the format you desire below

