# insights 10

A sample report on

# Egypt Connected Healthcare Market

Includes Market Size, Market Segmented by Types and Key Competitors (Data forecasts from 2022 – 2030F)

www.insights10.com

# insights 10

This report presents a strategic analysis of the **Egypt Connected Healthcare Market** and a forecast for its development in the medium and long term. It provides a comprehensive overview of the market value, dynamics, segmentation, main players, growth and demand drivers, challenges & future outlook, etc. This is one of the most comprehensive reports about the **Egypt Connected Healthcare Market**, and offers unmatched value, accuracy, and expert insights

insights 🔟

## **Report Scope**

Report Attribute	Details
Number of Pages	70-80
Base Year for Estimation	2022
Forecast Period	2023-2030
Report Coverage	Market Overview, Revenue Forecast, Market Segmentation, Growth Factors and Trends, Competitive Landscape, Key Company Profiles, Government Policies, Regulatory Landscape, Reimbursement Scenario
Quantitative Units	Revenue in USD Million/Billion (Mn/Bn)
Research Approach	Secondary Research (60%), Primary Research (40%)

Click on the icon to know the detailed methodology



CONTENT	PG. NO.
1. Egypt Connected Healthcare Overview	12-25
1.1. Overview	
1.2. Egypt Overview	
1.3. Economic Overview: Egypt	
1.4. Connected Healthcare Market in Egypt	
1.5. Healthcare Market in Egypt	
1.6. Healthcare Scenario in Egypt	
1.7. Health Insurance Coverage: Egypt	
1.8. Budget of the Government for Public Insurance	
1.9. Mergers and Acquisitions	
2. Market Size and Forecasting	26-31
2.1 Market size and forecasts (Excel and Methodology)	

CONTENT	PG. NO.
2.2. Market Segmentation	
2.2.1. By Type	
2.2.2. By Function Type	
2.2.3. By Application Type	
3. Market Dynamics	32-35
3.1. Market Growth Drivers	
3.1.1. Egypt Connected Healthcare Market Analysis Driver 1	
3.1.2. Egypt Connected Healthcare Market Analysis Driver 2	
3.1.3. Egypt Connected Healthcare Market Analysis Driver 3	
3.2. Market Restraints	
3.2.1. Egypt Connected Healthcare Market Analysis Restraint 1	
3.2.2. Egypt Connected Healthcare Market Analysis Restraint 2	

CONTENT	PG. NO
3.2.3. Egypt Connected Healthcare Market Analysis Restraint 3	
. Competitive Landscape	36-46
4.1. Major Market Share	
4.2. Key Company Profile	
4.2.1. 7Keema	
4.2.1.1. Overview	
4.2.1.2. Product Applications & Services	
4.2.1.3. Recent Developments	
4.2.1.4. Partnerships Ecosystem	
4.2.1.5. Financials (Based on Availability)	
4.2.2. Tabibi 24/7	
4.2.2.1. Overview	

CONTENT	PG. NO
4.2.2.2. Product Applications & Services	
4.2.2.3. Recent Developments	
4.2.2.4. Partnerships Ecosystem	
4.2.2.5. Financials (Based on Availability)	
4.2.3. 3elagi	
4.2.3.1. Overview	
4.2.3.2. Product Applications & Services	
4.2.3.3. Recent Developments	
4.2.3.4. Partnerships Ecosystem	
4.2.3.5. Financials (Based on Availability)	
4.2.4. Siemens Healthineers	
4.2.4.1. Overview	

CONTENT	PG. NO
4.2.4.2. Product Applications & Services	
4.2.4.3. Recent Developments	
4.2.4.4. Partnerships Ecosystem	
4.2.4.5. Financials (Based on Availability)	
4.2.5. Allscripts Healthcare	
4.2.5.1. Overview	
4.2.5.2. Product Applications & Services	
4.2.5.3. Recent Developments	
4.2.5.4. Partnerships Ecosystem	
4.2.5.5. Financials (Based on Availability)	
4.2.6. Apple	
4.2.6.1. Overview	

CONTENT	PG. NO
4.2.6.2. Product Applications & Services	
4.2.6.3. Recent Developments	
4.2.6.4. Partnerships Ecosystem	
4.2.6.5. Financials (Based on Availability)	
4.2.7. Microsoft	
4.2.7.1. Overview	
4.2.7.2. Product Applications & Services	
4.2.7.3. Recent Developments	
4.2.7.4. Partnerships Ecosystem	
4.2.7.5. Financials (Based on Availability)	
4.2.8. Fitbit	
4.2.8.1. Overview	

CONTENT	PG. NO
4.2.8.2. Product Applications & Services	
4.2.8.3. Recent Developments	
4.2.8.4. Partnerships Ecosystem	
4.2.8.5. Financials (Based on Availability)	
4.2.9. McKesson	
4.2.9.1. Overview	
4.2.9.2. Product Applications & Services	
4.2.9.3. Recent Developments	
4.2.9.4. Partnerships Ecosystem	
4.2.9.5. Financials (Based on Availability)	
4.2.10. NXGN Management	
4.2.10.1. Overview	

CONTENT	PG. NO
4.2.10.2. Product Applications & Services	
4.2.10.3. Recent Developments	
4.2.10.4. Partnerships Ecosystem	
4.2.10.5. Financials (Based on Availability)	
5. Reimbursement Scenario	47-52
5.1. Reimbursement Regulation	
5.2. Reimbursement Process for Diagnosis	
5.3. Reimbursement Process for Treatment	
6. Methodology & Scope	53

# insights 10

Egypt Connected Healthcare Market Analysis

## **1. Connected Healthcare Overview**

## **1.1 Statistics at a Glance: The Scenario of Connected Healthcare in the World**

#### **Scenario of Connected Healthcare**



**\$58.2 Bn** the market for connected healthcare was in 2022



#### \$520.6 Bn

it is expected that the market for Global connected healthcare would grow by 2032



The connected healthcare industry is expected to be dominated by telehealth, with a CAGR of over 22% from 2021 to 2028

22%

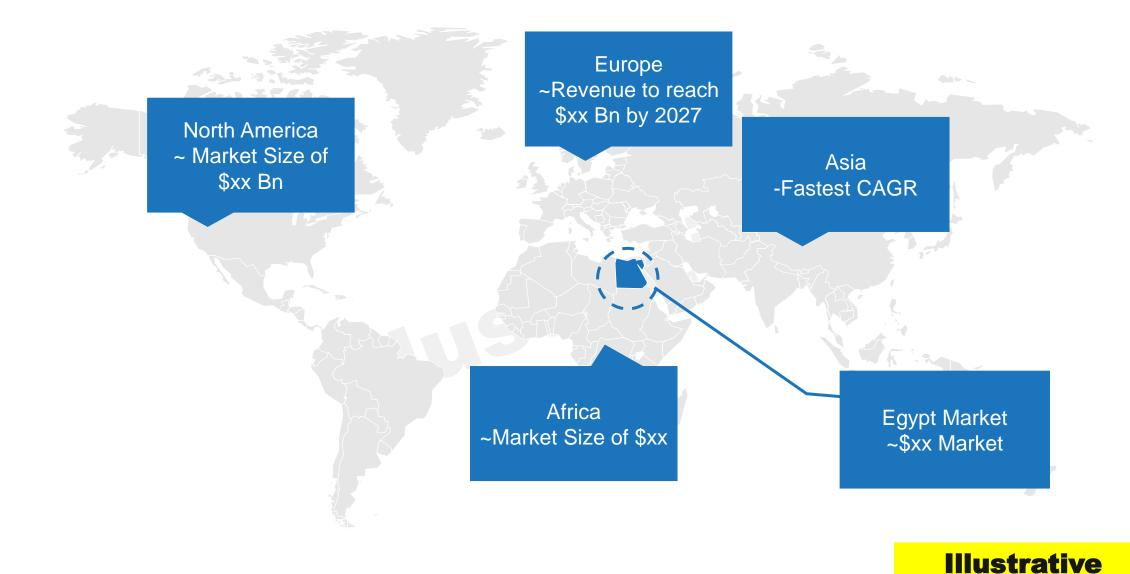


#### **\$27.20 Bn**

The North American region dominated the global market in 2021, with a market size of \$27.20 Bn dollars, because of increased healthcare costs and a growing demand for connected healthcare products

- Please be aware that this sample report is intended to provide you with a brief overview of the kind of information and analysis that will be presented in the final report
- In this section you will get an understanding of the topic, which includes the prevalence of the disease, the application of medical devices, new technology, and other details related to the topic
- In order to obtain access to all of the information that you are seeking, you will need to purchase the final report
- Final report will be comprehensive and detailed, and it will include data, analysis, trends, and other relevant information related to the topic or subject matter of interest

# 1.1 Statistics at a Glance: The Burden of Connected Healthcare in the World (continued)



A Sample Report on Egypt Connected Healthcare Market Analysis I Confidential

## **1.2 Egypt Overview**



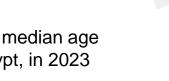


109.34 Mn Is the population of Egypt, in 2022





404.14 Bn Is the Gross **Domestic Product** (GDP) in Egypt in 2022



### \$6.84 k

per capita was the amount of national health expenditures in 2021

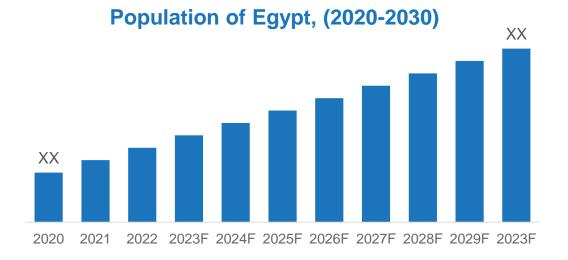
Please be aware that this sample report is intended to provide you with a brief overview of the kind of information and analysis that will be presented in the final report

insights 10

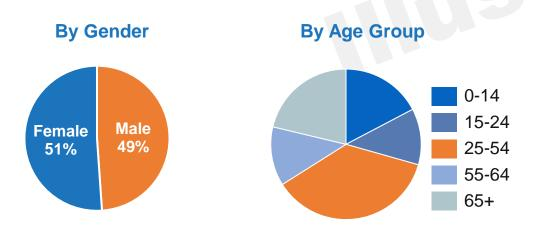
- In this section you will get an understanding of the demographics of the country/region, which includes the population, GDP, healthcare expenditure and other details related to the topic
- In order to obtain access to all of the information that you are seeking, you will need to purchase the final report
- Final report will be comprehensive and detailed, and it will include data, analysis, trends, and other relevant information related to the topic or subject matter of interest

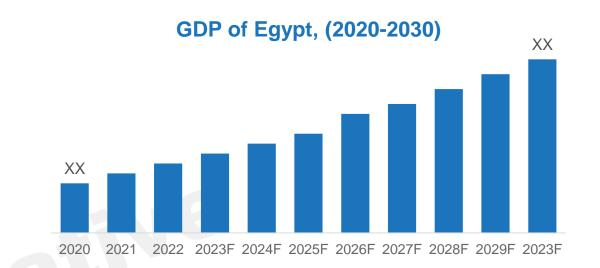
insights 🔟

## **1.3 Economic Overview: Egypt**



#### **Population Split (2023)**





- In this section you will get an understanding of the demographics of the country/region, which includes the population, GDP, healthcare expenditure and other details related to the topic
- In order to obtain access to all of the information that you are seeking, you will need to purchase the final report
- Final report will be comprehensive and detailed, and it will include data, analysis, trends, and other relevant information related to the topic or subject matter of interest

### **Illustrative**

A Sample Report on Egypt Connected Healthcare Market Analysis I Confidential

## 1.4 Statistics at a Glance: The Scenario of Connected Healthcare in Egypt

#### **Scope of Connected Healthcare**



**\$192.68 Mn** the connected healthcare market in Egypt had been calculated in 2023



## **\$1758.79** is expected market size of the

is expected market size of the connected healthcare market in Egypt by 2035



#### 32.68%

By 2035, it is expected that the healthcare sector in Egypt would develop at an average yearly rate of growth of 32.68%



#### +70%

of fatalities in Egypt in 2022 would be brought on by chronic diseases including diabetes, heart disease, cancer, etc

- Please be aware that this sample report is intended to provide you with a brief overview of the kind of information and analysis that will be presented in the final report
- In this section you will get an understanding of the topic, which includes the prevalence of the disease, the application of medical devices, new technology, and other details related to the topic in Egypt
- In order to obtain access to all of the information that you are seeking, you will need to purchase the final report
- Final report will be comprehensive and detailed, and it will include data, analysis, trends, and other relevant information related to the topic or subject matter of interest

#### Thank You for previewing this eBook

You can read the full version of this eBook in different formats:

- HTML (Free /Available to everyone)
- PDF / TXT (Available to V.I.P. members. Free Standard members can access up to 5 PDF/TXT eBooks per month each month)
- > Epub & Mobipocket (Exclusive to V.I.P. members)

To download this full book, simply select the format you desire below

