Varicella (Chickenpox) and Herpes Zoster (Shingles):

Overview of VZV Disease and Vaccination for Healthcare Professionals

Epidemiology Branch, Division Viral Diseases
National Center for Immunization and Respiratory Diseases
Centers for Disease Control and Prevention
Atlanta, GA, USA

Revised August 2, 2013



Outline

- Varicella-Zoster Virus (VZV)
- Varicella
 - Clinical Description
 - Epidemiology and Impact of the Varicella Vaccination Program
 - Vaccine Information
 - Varicella Vaccination of Healthcare Personnel
- Herpes Zoster
 - Clinical Description
 - Epidemiology and Vaccination Coverage
 - Vaccine Information
- VZV Laboratory Testing
- Contact Information and Additional Resources

Varicella-Zoster Virus (VZV)

- Human alpha-herpesvirus
- Causes varicella (chickenpox) and herpes zoster (shingles)
- Primary VZV infection leads to varicella
- VZV establishes latency in dorsal root ganglia after primary infection
- VZV can reactivate at a later time, causing herpes zoster
- There are 3 licensed vaccines to prevent varicella (Varivax®, Proquad®) and herpes zoster (Zostavax®) in the US:
 - Varivax[®] (licensed 1995)
 - Proquad® (licensed 2005)
 - Zostavax[®] (licensed 2006)

VARICELLA

VARICELLA: CLINICAL DESCRIPTION

Varicella: Clinical Features in Unvaccinated Cases

- Persons with varicella may develop prodrome of fever, malaise, headache, and abdominal pain 1-2 days before rash
- Rash involves 3 or more successive crops over several days; each crop usually progresses within less than 24 h from macules to papules, vesicles, pustules and crusts so that on any part of the body there are lesions in different stages of development
- Rash usually starts on face and trunk, then spreads to extremities
- Rash usually involves 250-500 lesions that are pruritic
- Lesions are typically crusted 4-7 days after rash onset

Varicella: Clinical Features in Vaccinated Persons ("breakthrough varicella")

- Breakthrough varicella is defined as infection with wild-type varicella disease occurring > 42 days after vaccination
- Approximately 15-20% of 1-dose vaccinated persons may develop varicella if exposed to VZV
- Usually milder clinical presentation than varicella in unvaccinated cases
 - Usually low or no fever
 - Develop < 50 lesions</p>
 - Experience shorter duration of illness
 - Rash predominantly maculopapular rather than vesicular
- 25-30% of breakthrough varicella cases are not mild and have clinical features more similar to varicella in unvaccinated persons



Varicella: Complications

- Secondary bacterial infection of skin lesions
- Central nervous system manifestations (meningoencephalitis, cerebelllar ataxia)
- Pneumonia (viral or bacterial)
- Hepatitis, hemorrhagic complications, thrombocytopenia, nephritis occur less frequently
- Certain groups at increased risk for complications
 - Adults
 - Immunocompromised persons
 - Pregnant Women
 - Newborns

Varicella: Transmission

- Transmitted person to person by direct contact, inhalation of aerosols from vesicular fluid of skin lesions of acute varicella or zoster, or aerosolized respiratory tract secretions
- Average incubation period: 14-16 days after exposure to rash (range: 10-21 days)
- Period of contagiousness: 1-2 days before rash onset until all lesions crusted or disappear if maculopapular rash (typically 4-7 days)
- Varicella in unvaccinated persons is highly contagious (61-100% secondary household attack rate)
- Varicella in 1 dose-vaccinated persons half as contagious as unvaccinated cases
 - One study indicated that varicella in 1-dose vaccinees with < 50 lesions was 1/3 as contagious as unvaccinated persons although contagiousness in vaccinees with ≥ 50 lesions was similar to unvaccinated persons

VARICELLA: EPIDEMIOLOGY AND IMPACT OF THE VARICELLA VACCINATION PROGRAM

Varicella Disease Burden in the United States Before Introduction of Varicella Vaccine in 1995

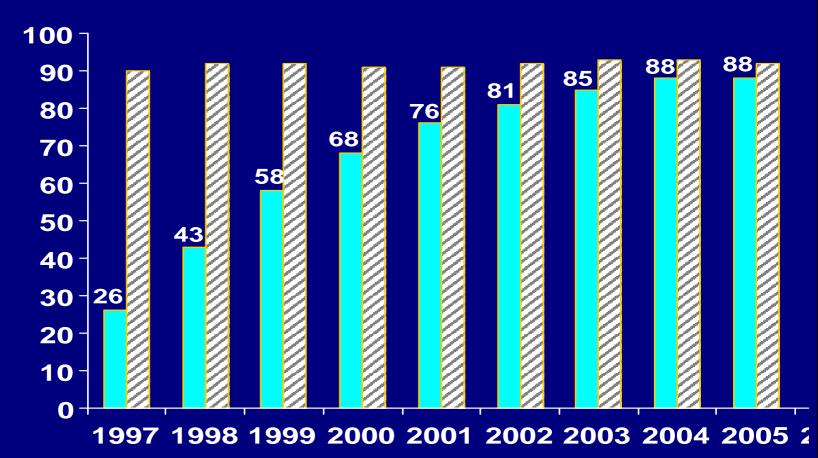
- 4 million cases/year
- 11,0000 13,500 hospitalizations/year
- 100 150 deaths/year
- Greatest disease burden in children
 - >90% cases
 - 70% hospitalizations
 - 50% deaths



Experience with 1-dose Varicella Vaccination Program

- 1-dose varicella vaccination coverage in 19-35 montholds increased from 26% to 91% from 1997 to 2008
- Varicella disease incidence declined by 90% in two varicella active surveillance sites by 2005 as compared to 1995
- Varicella hospitalizations declined 88% during 1994-2002
- Varicella mortality rate declined 93% from 1990-1994 to 2005-2006 in persons aged <50 years

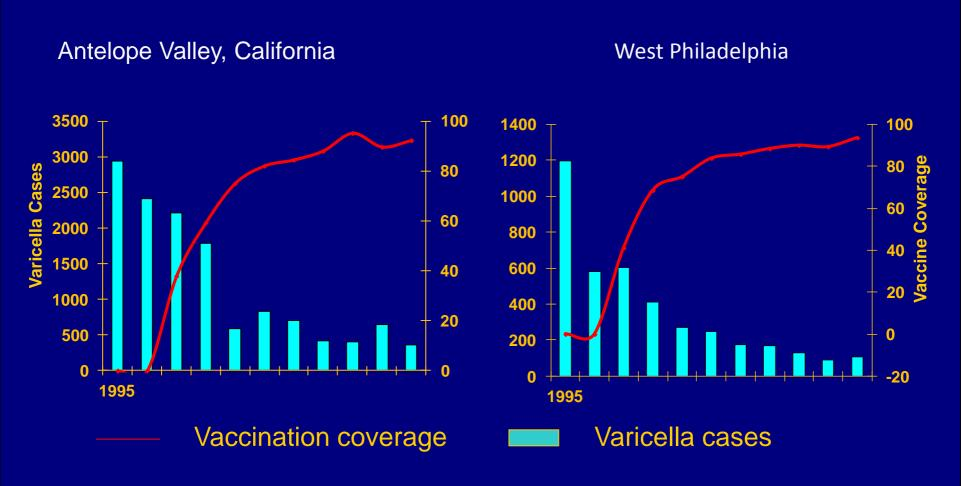
Varicella and Measles Vaccine Coverage (1+ doses)*, Children 19-35 Months National Immunization Survey, 1997-2008



*National Immunization Survey (NIS), coverage available at http://www.cdc.gov/vaccines/stats-surv/default.htm#nis

Year

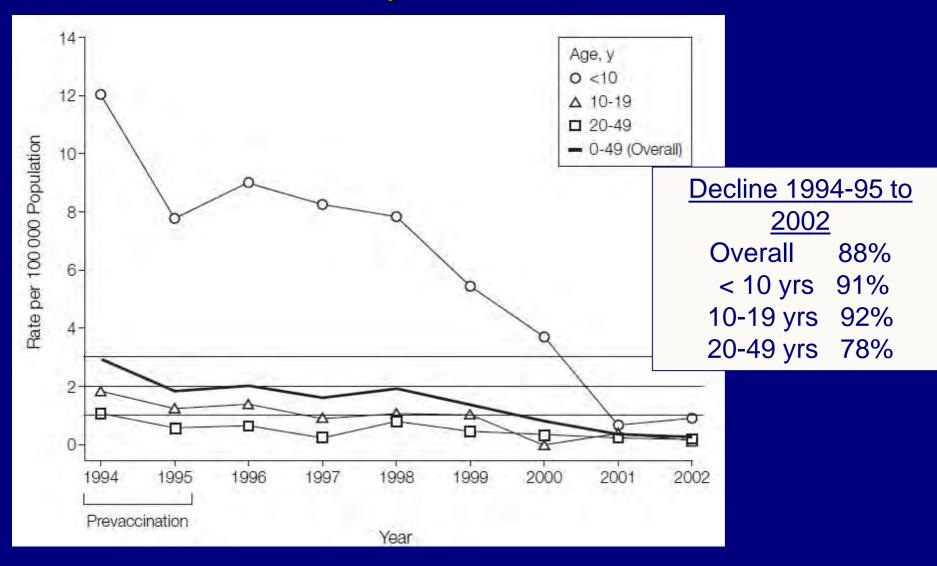
Varicella Cases and 1-Dose Vaccine Coverage Varicella Active Surveillance Project Sites, 1995-2005



90% decline in varicella incidence in both sites

Guris J Infect Dis 2008

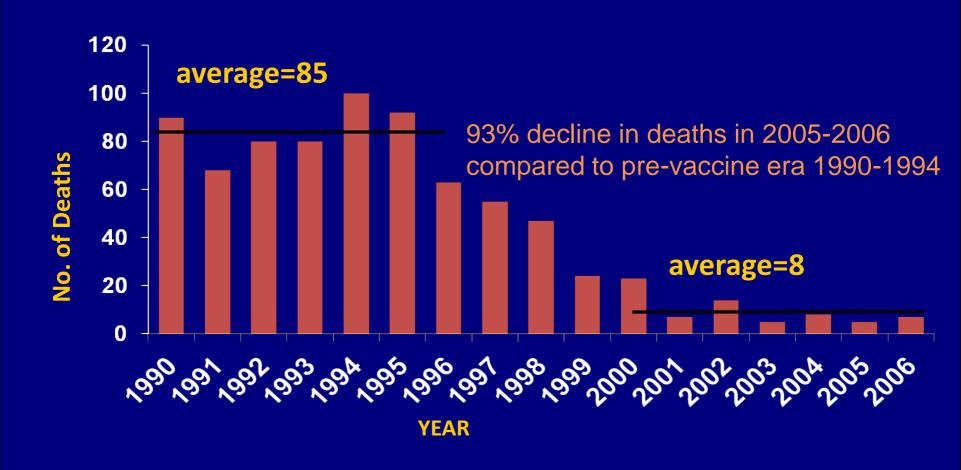
Varicella-Related Hospitalization Rates U.S., 1994-2002



Reduction in Varicella Health Care Costs

- Total estimated direct medical expenditures for varicella hospitalizations and ambulatory visits
 - 1994-1995 \$85 million
 - 2002 \$22 million
 - 74% decline in total estimated direct medical expenditures for varicella hospitalizations and ambulatory visits from 85 to 22 million

Decline in Reported Varicella Deaths <50 years of age, US, 1990-2006



Thank You for previewing this eBook

You can read the full version of this eBook in different formats:

- HTML (Free /Available to everyone)
- PDF / TXT (Available to V.I.P. members. Free Standard members can access up to 5 PDF/TXT eBooks per month each month)
- > Epub & Mobipocket (Exclusive to V.I.P. members)

To download this full book, simply select the format you desire below

